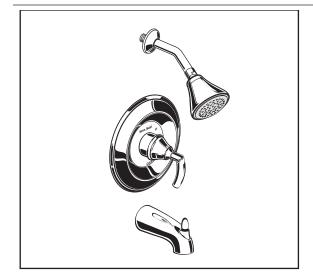
American Standard

TROPIC® PRESSURE BALANCE BATH/SHOWER FITTING



T038.502 Bath/Shower Trim Shown

GENERAL DESCRIPTION:

SHOWERHEAD

Showerhead offers maximum 2.5 gpm/9.5 L/min. flow rate.

WALL TUB SPOUT

Metal slip-on diverter spout.

WALL VALVE TRIM

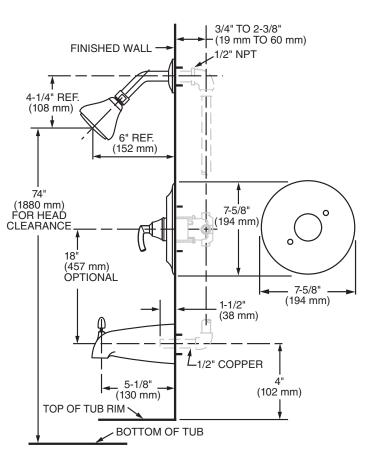
Available with metal lever handle. Brass wall escutcheon.

MODEL NUMBER:

TRIM KITS:

- T038.502 Tropic BATH/SHOWER Trim Kit Metal Lever Handle. LESS Valve Body.
- T038.501 Tropic SHOWER ONLY Trim Kit Metal Lever Handle. LESS Valve Body.
- T038.500 Tropic VALVE ONLY Trim Kit Metal Lever Handle. LESS Valve Body.

For use with R110 Series Pressure Balance Valves. See reverse side for available Rough Valves.



SUGGESTED SPECIFICATION:

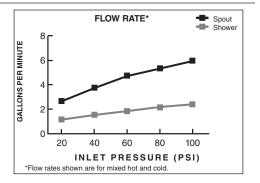
Bath/shower fitting shall feature showerhead with Max. 2.5 gpm/9.5 L/min. flow rate. Fitting shall be: American Standard Trim Kit Model # T038.50_.____. and Valve Body Model # R11_.

American Standard

TROPIC® PRESSURE BALANCE BATH/SHOWER FITTING

CODES AND STANDARDS

These products meet or exceed the following codes and standards: **ASSE 1016** ASME A112.18.1 CSA B 125.1





*To modify a product, add suffix after the 4th digit (ex. T064<u>ITP</u>502.002)

		* TRIM & ROUGH MUST BE ORDERED SEPARATELY.	Finish Options	
*	Product		Polished Chrome	Satin Nickel PVD
Ë	Number	Description	002	295
N N	T038.502	Bath/Shower Trim Kit. Metal Lever Handle. LESS Valve Body.		
E	T038.501	Shower Only Trim Kit. Metal Lever Handle. LESS Valve Body.		
	T038.500	Valve Only Trim Kit. Metal Handle. LESS Valve Body.		

Product Number	Description	
R111	R111 Rough Valve Body less trim. Universal inlets/outlets.	
R111SS	Rough Valve Body less trim. Universal inlets/outlets with Screwdriver Stops.	
R110	Rough Valve Body less trim. Direct sweat inlets/outlets.	
R110SS	Rough Valve Body less trim. Direct sweat inlets/outlets with Screwdriver Stops.	
R115	Rough Valve Body less trim. Female Thread inlets/outlets.	
R115SS	Rough Valve Body less trim. Female Thread inlets/outlets with Screwdriver Stops.	
R117	Rough Valve Body less trim. PEX inlets/universal outlets for Crimp Ring PEX system (ASTM F1807).	
R117SS	Rough Valve Body less trim. PEX inlets/universal outlets for Crimp Ring PEX system (ASTM F1807) with Screwdriver Stops.	
R118	Rough Valve Body less trim. PEX inlets/universal outlets for Cold Expansion PEX system (ASTM F1960).	
R118SS	Rough Valve Body less trim. PEX inlets/universal outlets for Cold Expansion PEX system (ASTM F1960) with Screwdriver Stops.	
R119	Rough Valve Body less trim. CPVC inlets/universal outlets.	
R119SS	Rough Valve Body less trim. CPVC inlets/universal outlets with Screwdriver Stops.	

Requirements for the physically challenged.