

3-way 1/2" diverter and decorative trim

SPECIFICATIONS

Features

- Solid brass construction
- No visible screw
- Male water inlet 1/2NPT threaded or welded
- Total adjustment of 19 mm (3/4")
- Support for better stability during installation included
- Operates 1 or 2 components at a time

Colors (Finishes)

Chrome: BF1538-110

Brushed nickel PVD: BF1538-120

Certifications

The specified model meets or exceeds the following standards;




CSA B125.1
ASME A112.18.1
Intertek ICC A117.1

Packaging

- **Dimensions**: 315 mm x 125 mm x 115 mm $(12 \frac{3}{8}$ " x 4 $\frac{7}{8}$ " x 4 $\frac{1}{2}$ ")
- **Volume**: 0.004 cu m (0.16 cu ft)
- **Total weight**: 1.3 kg (2.87 lb)

Maximum flow rate

- 1 outlet: 22.5 liters/min. (6 gallons/min.) at 60 psi
- 2 outlets: 23.5 liters/min. (6.7 gallons/min.) at 60 psi

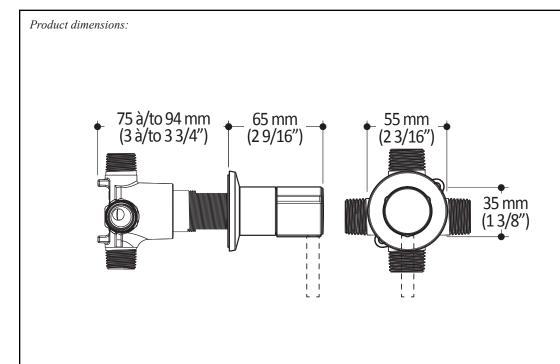


Installation Notes

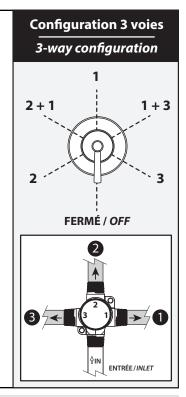
This product must be installed following the installation instructions provided.

WARRANTY

Kalia Inc. guarantees all aspects of its products to be free of defects in material and workmanship for normal residential use. Refer to the warranty included with the Kalia products for details.



Important: Dimensions are approximated and are subject to changes. Please refer to the installation instructions.





1355, 2nd Street, Industrial Park Sainte-Marie (Québec) Canada G6E 1G9

T 418-387-9090 1-877-GO-KALIA (1-87-465-2542) F 418 387-9089

KaliaStyle.com

